

22-23 Climate Survey for Students

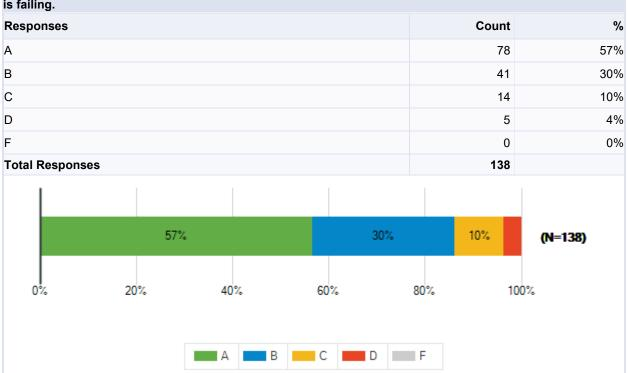
Survey Results

Adolphus Elementary

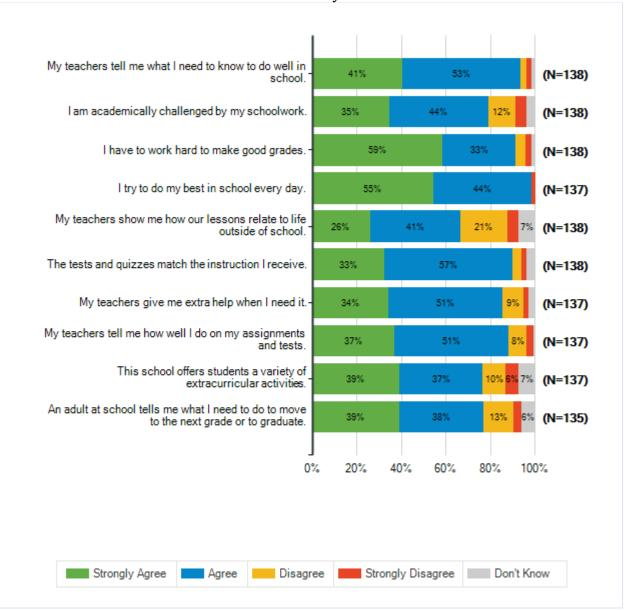
Lamar Consolidated ISD February 1 - March 21, 2023



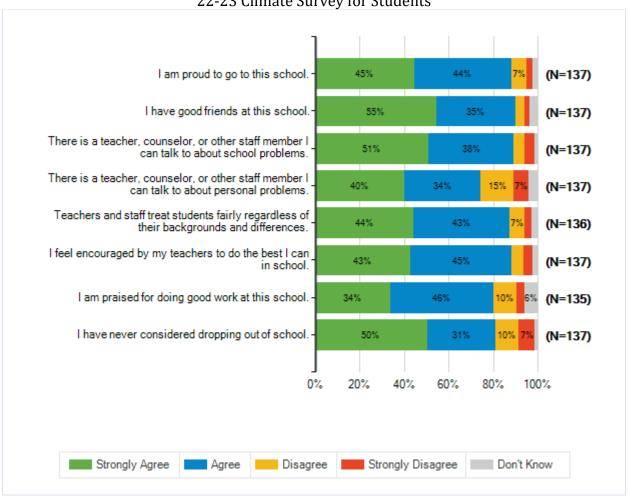
Students receive grades of A, B, C, D or F to report the quality of their work. What grade would you give the overall quality of the education at your school? On this scale, A represents outstanding, C is average and F is failing.



&r	bsp						
Ho	w strongly do you agree or d	lisagree wit	h each of th	e following sta	atements?		
		Strongly Agree	Agree	Disagree	Strongly Disagree	Don't Know	Total Responses
	My teachers tell me what I	56	73	4	3	2	
(a)	need to know to do well in school.	41%	53%	3%	2%	1%	138
	I am academically challenged	48	61	17	7	5	
(b)	by my schoolwork.	35%	44%	12%	5%	4%	138
	I have to work hard to make	81	45	6	4	2	
(c)	I have to work hard to make good grades.	59%	33%	4%	3%	1%	138
	I true to do mue boot in cobool	75	60	0	2	0	
(d)	I try to do my best in school every day.	55%	44%	0%	1%	0%	137
	My teachers show me how	36	56	29	7	10	
(e)	our lessons relate to life outside of school.	26%	41%	21%	5%	7%	138
	The tests and quizzes match	45	79	6	3	5	
(f)	the instruction I receive.	33%	57%	4%	2%	4%	138
	Musta a have sive was auton	47	70	13	3	4	
(g)	My teachers give me extra help when I need it.	34%	51%	9%	2%	3%	137
	My teachers tell me how well	51	70	11	4	1	
(h)	I do on my assignments and tests.	37%	51%	8%	3%	1%	137
	This school offers students a	54	51	14	8	10	
(i)	variety of extracurricular activities.	39%	37%	10%	6%	7%	137
	An adult at school tells me	53	51	18	5	8	
(j)	what I need to do to move to the next grade or to graduate.	39%	38%	13%	4%	6%	135



&n	bsp						
Но	w strongly do you agree or d	lisagree wit	h each of th	e following sta	atements?		
		Strongly Agree	Agree	Disagree	Strongly Disagree	Don't Know	Total Responses
	Lam proud to go to this	61	60	9	4	3	
(a)	I am proud to go to this school.	45%	44%	7%	3%	2%	137
	I have good friends at this	75	48	6	3	5	
(b)	school.	55%	35%	4%	2%	4%	137
	There is a teacher, counselor,	70	52	7	6	2	
(c)	or other staff member I can talk to about school problems.	51%	38%	5%	4%	1%	137
	There is a teacher, counselor, or other staff member I can	55	47	20	9	6	
(d)	talk to about personal problems.	40%	34%	15%	7%	4%	137
	Teachers and staff treat students fairly regardless of	60	59	9	4	4	
(e)	their backgrounds and differences.	44%	43%	7%	3%	3%	136
	I feel encouraged by my	59	62	7	6	3	
(f)	teachers to do the best I can in school.	43%	45%	5%	4%	2%	137
	Lam praised for doing good	46	62	14	5	8	
(g)	I am praised for doing good work at this school.	34%	46%	10%	4%	6%	135
	I have never considered	69	42	14	10	2	
(h)	dropping out of school.	50%	31%	10%	7%	1%	137

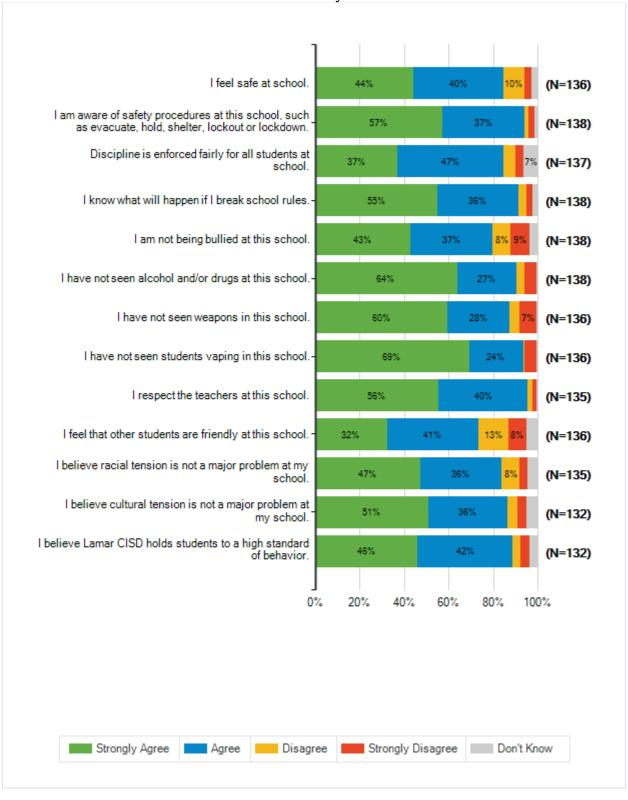


	nbsp						
Ho	ow strongly do you agree or d	lisagree wit Strongly Agree	Agree	e following sta	Strongly Disagree	Don't Know	Total Response
	I receive support that	44	67	5	6	15	
a)	addresses my individual needs.	32%	49%	4%	4%	11%	137
	I receive the support I need to	52	65	9	5	6	
b)	prepare for the next grade level/life after high school.	38%	47%	7%	4%	4%	137
	NA. 4	42	66	17	6	6	
c)	My teacher(s) is/are available when needed.	31%	48%	12%	4%	4%	137
		35	62	24	10	6	
d)	I adapt to changes easily.	26%	45%	18%	7%	4%	137
		25	60	32	14	5	
e)	I handle frustrations well.	18%	44%	24%	10%	4%	136
	I can complete all my	38	69	14	11	4	
(f)	assignments in a timely manner.	28%	51%	10%	8%	3%	136
	I receive support that addres			32%	49%	11% (N=137)
	I receive the support I ne grade le	ed to prepare evel/life after l		38%	47%	7%	N=137)
	My teacher(s) is/ar	e available wl	hen needed	31%	48%	12%	N=137)
	1	adapt to char	nges easily	26%	45%	18% 7%	N=137)
		l handle frusti	rations well	18%	44%	24% 10% (N=136)
	I can complete all my assign	ments in a tim	ely manner	28%	51%	10% 8%	N=136)
			0%	. 20% 4	40% 60%	80% 100%	
	Strongly Agree	Agree	Disagre	e Strong	gly Disagree	Don't Know	,

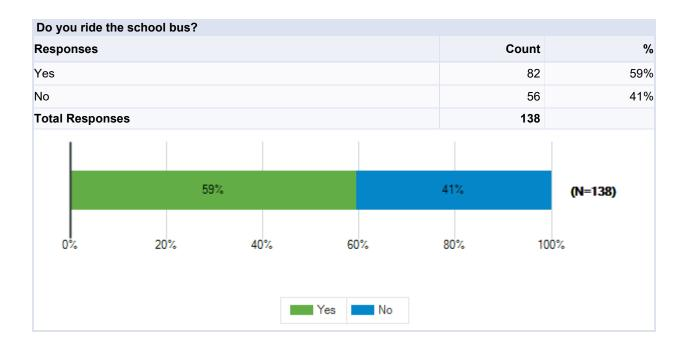
&r	bsp						
Нс	ow strongly do you agree or d	lisagree with	each of the	following sta	tements?		
		Strongly Agree	Agree	Disagree	Strongly Disagree	Don't Know	Total Responses
	A principal, teacher, guidance counselor, or college &	0	0	0	0	0	
(a)	career facilitator has given me advice on how to apply for scholarships.	0%	0%	0%	0%	0%	0
	A principal, teacher, guidance counselor, or college & career facilitator has given	0	0	0	0	0	
(b)		0%	0%	0%	0%	0%	0
	A principal, teacher, guidance counselor, or college &		0	0	0	0	
(c)	career facilitator has explored post-high school career and education paths with me.	0%	0%	0%	0%	0%	0
	TI	here were n	o response	es to this qu	estion.		

		Strongly Agree	Agree	Disagree	Strongly Disagree	Don't Know	Total Responses
	My paranta/guardiana aak ma	75	53	4	4	1	
a)	My parents/guardians ask me about my day at school.	55%	39%	3%	3%	1%	137
	My parents/guardians	44	52	21	14	7	
o)	participate in school activities with me.	32%	38%	15%	10%	5%	138
	My parents/guardians	52	51	11	4	17	
c)	communicate with my teachers about how I am doing in school.	39%	38%	8%	3%	13%	135
	My parents/guardians or	63	54	2	10	8	
d)	other family members help me with my homework if I ask.	46%	39%	1%	7%	6%	137
	My parents/quardians ask m	e about my da	av at school.	55%		39%	N=137\
	Managed from Fare asked						
	My parents/guardians ask me			55%		39%	N=137)
	My parents/guardians ask mo			55% 32%	38%		N=137) N=138)
	My parents/guardians parti	cipate in scho	ool activities with me.		38%	15% 10%	
	My parents/guardians parti My parents/guardians comm about l My parents/guardians or other	cipate in scho unicate with how I am doir	ool activities with me. my teachers ng in school. pers help me	32%		15% 10% (8% 13% (N=138)
	My parents/guardians parti My parents/guardians comm about l My parents/guardians or other	cipate in scho unicate with how I am doir family memb	ool activities with me. my teachers ng in school. pers help me	32% 39%	38%	15% 10% (8% 13% (N=138) N=135)
	My parents/guardians parti	cipate in scho	ool activities with me. my teachers	32%		15% 10%	N=138

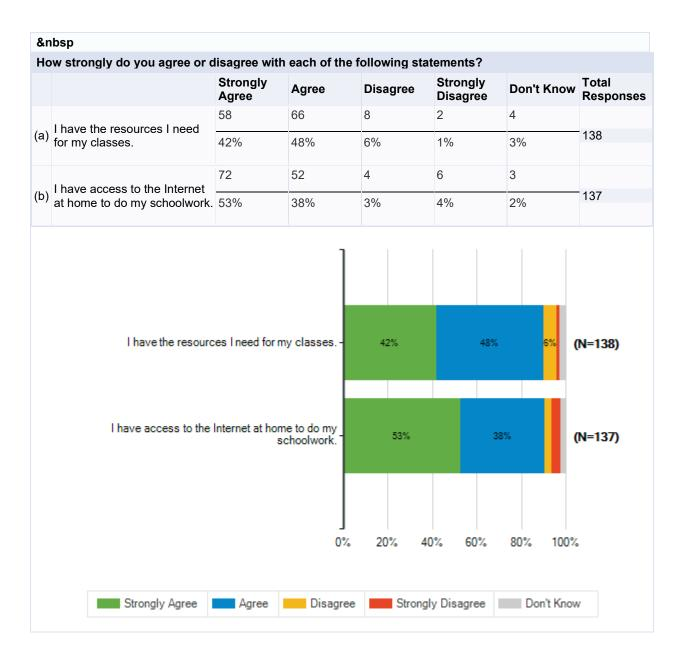
	bsp						
Но	w strongly do you agree or d	Strongly Agree	Agree	e following sta Disagree	Strongly Disagree	Don't Know	Total Responses
		60	55	13	4	4	
(a)	I feel safe at school.	44%	40%	10%	3%	3%	136
	I am aware of safety procedures at this school,	79	51	2	4	2	
(b)	such as evacuate, hold, shelter, lockout or lockdown.	57%	37%	1%	3%	1%	138
	D I	51	65	7	5	9	
(c)	Discipline is enforced fairly for all students at school.	37%	47%	5%	4%	7%	137
	I know what will be a new if I	76	50	5	4	3	
(d)	I know what will happen if I break school rules.	55%	36%	4%	3%	2%	138
	I am not being bullied at this	59	51	11	12	5	
(e)	school.	43%	37%	8%	9%	4%	138
	I have not seen alcohol	88	37	5	7	1	
(f)	and/or drugs at this school.	64%	27%	4%	5%	1%	138
	I have not seen weapons in	81	38	6	10	1	
(g)	this school.	60%	28%	4%	7%	1%	136
	I have not seen students	94	33	1	7	1	
(h)	vaping in this school.	69%	24%	1%	5%	1%	136
	I reapport the topology at this	75	54	3	2	1	
(i)	I respect the teachers at this school.	56%	40%	2%	1%	1%	135
		44	56	18	11	7	
(j)	I feel that other students are friendly at this school.	32%	41%	13%	8%	5%	136
	I believe racial tension is not	64	49	11	5	6	
(k)	a major problem at my school.	47%	36%	8%	4%	4%	135
	I believe cultural tension is	67	47	6	5	7	
(I)	not a major problem at my school.	51%	36%	5%	4%	5%	132
	I believe Lamar CISD holds	61	56	5	5	5	
(m)	students to a high standard of behavior.	46%	42%	4%	4%	4%	132

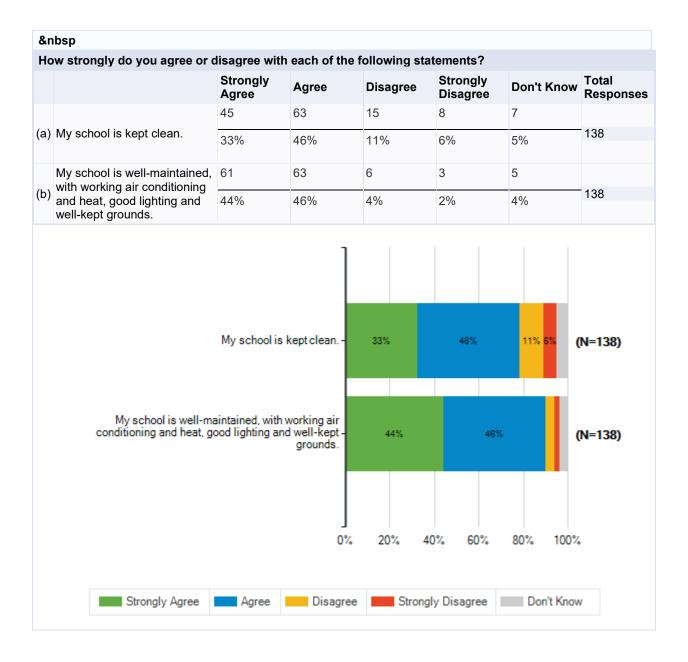


	lllying	Ctronali			Ctropoly		Total
		Strongly Agree	Agree	Disagree	Strongly Disagree	Don't Know	Total Responses
	If I tell a teacher or other adult that someone is bullying me,	60	56	11	4	7	
(a)	that person will do something to help.	43%	41%	8%	3%	5%	138
	Students here make it clear	46	52	17	13	10	
b)	that bullying is not tolerated.	33%	38%	12%	9%	7%	138
	Teachers here make it clear	80	47	3	5	3	
c)	that bullying is not tolerated.	58%	34%	2%	4%	2%	138
	If I tell a teacher or oth bullying me, that person v	ner adult that will do sometl	someone is hing to help.	43%	41%	8%	N=138)
	If I tell a teacher or oth bullying me, that person v Students here make it	will do sometl	hing to help. T	43% 33%	41%	,	N=138) N=138)
	bullying me, that person v Students here make it	vill do sometl	hing to help. This is not tolerated.			,	
	bullying me, that person v	vill do sometl	hing to help. This is not tolerated.			12% 9% 7% (
	bullying me, that person v Students here make it	vill do sometl	llying is not tolerated.	33%		12% 9% 7% (N=138)
	bullying me, that person v Students here make it	vill do sometl	llying is not tolerated.	33% 58%		12% 9% 7% (N=138) N=138)



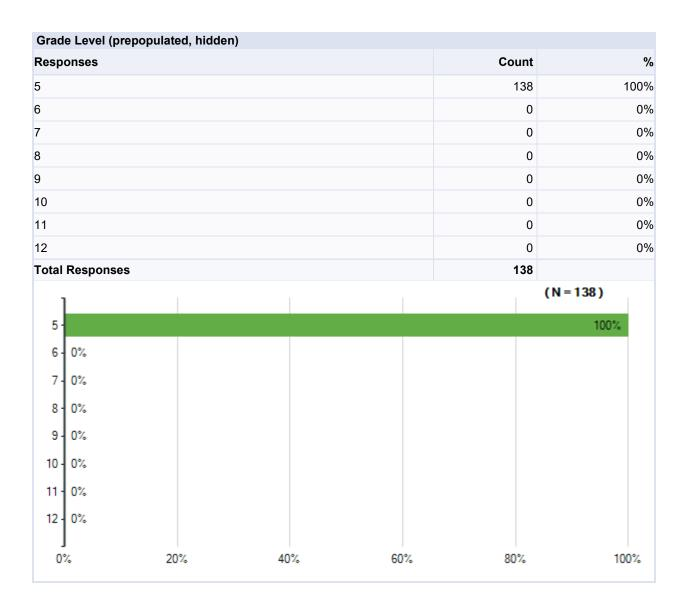
	bsp						
Ho	w strongly do you agree or c	lisagree witl Strongly Agree	Agree	Disagree	Strongly Disagree	Don't Know	Total Responses
		24	39	9	6	4	Response
a)	I feel safe when I am on my school bus.	29%	48%	11%	7%	5%	82
		40	32	2	3	5	
b)	I feel safe while waiting at the school bus stop.	49%	39%	2%	4%	6%	82
	Marachaellare muse en time	28	39	6	7	2	
c)	My school bus runs on time most days.	34%	48%	7%	9%	2%	82
	l feel safe whe	n I am on my	school bus	29%	48%	11% 7%	N=82)
	l feel safe whe	n I am on my	school bus	29%	48%	11% 7%	N=82)
	l feel safe whe			29% 49%	48%		N=82) N=82)
		ng at the scho	ool bus stop			% 6% (
	l feel safe while waiti	ng at the scho	ool bus stop	49%	391	% 6% (N=82)
	l feel safe while waiti	ng at the scho	ool bus stop e most days	49% 34%	39 ⁴	% 6% (7% 9% (N=82) N=82)
	l feel safe while waiti	ng at the scho	ool bus stop	49% 34%	391	% 6% (N=82) N=82)

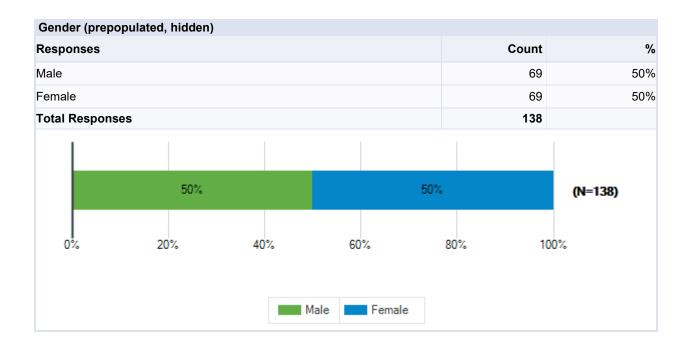


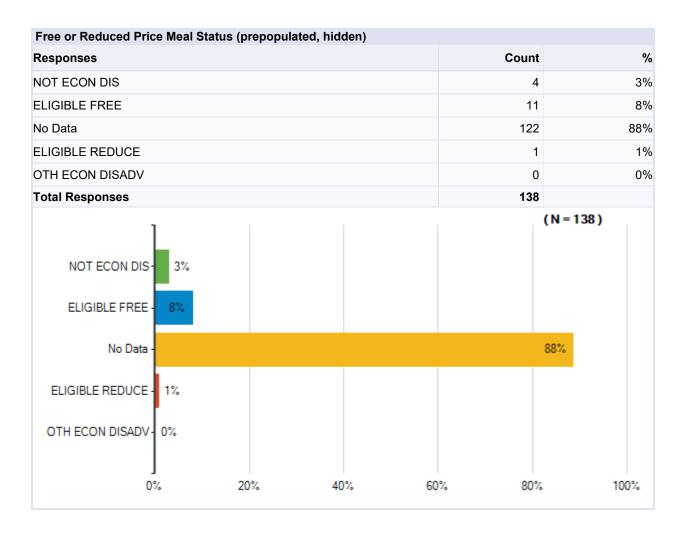


Overall Perceptions of Equity Thinking about Lamar CISD, how strongly do you agree or disagree with each of the following statements? **Strongly** Strongly **Total** Agree Disagree **Don't Know** Agree Disagree Responses 62 2 51 3 19 All students have equitable (a) access and opportunity to 137 45% 1% 14% 37% 2% succeed. 3 27 45 61 1 The district distributes (b) resources equitably to all 137 33% 45% 1% 2% 20% schools in the district. The campus equitably 61 48 2 3 23 represents students and (c) families of diverse 137 45% 35% 1% 2% 17% backgrounds. 49 43 3 5 36 (d) Curriculum materials are culturally diverse. 136 36% 32% 2% 4% 26% All students have equitable access and opportunity to 45% 37% 14% (N=137)succeed. The district distributes resources equitably to all 33% 45% 20% (N=137)schools in the district. The campus equitably represents students and families 45% 17% (N=137)of diverse backgrounds. Curriculum materials are culturally diverse. -36% 26% (N=136)0% 20% 40% 60% 80% 100% Strongly Agree Agree Disagree Strongly Disagree Don't Know

Culture and Climate Thinking about your school, how strongly do you agree or disagree with each of the following statements? Strongly Strongly Agree Disagree **Don't Know** Agree Disagree Responses 76 44 0 4 13 School leaders and staff at (a) my school are welcoming to 137 0% 55% 32% 3% 9% families of all cultures. School leaders and staff at 73 41 1 4 18 my school are welcoming to 137 families of all economic 53% 30% 1% 3% 13% backgrounds. School leaders and staff at 71 46 2 4 15 my school are welcoming to (c) families of all 138 51% 1% 3% 11% 33% races/ethnicities. 68 50 4 15 1 School leaders and staff at (d) my school are welcoming to 138 49% 36% 1% 3% 11% families of all religions. School leaders and staff at 69 43 0 5 18 my school are welcoming to families who speak 135 51% 32% 0% 4% 13% languages other than English. School leaders and staff at my school are welcoming to 55% 32% (N=137)families of all cultures. School leaders and staff at my school are welcoming to 53% (N=137)families of all economic backgrounds. School leaders and staff at my school are welcoming to 51% (N=138)families of all races/ethnicities. School leaders and staff at my school are welcoming to 49% 36% (N=138)families of all religions. School leaders and staff at my school are welcoming to 51% 13% (N=135)families who speak languages other than English. 0% 20% 40% 60% 80% 100% Strongly Agree Agree Disagree Strongly Disagree



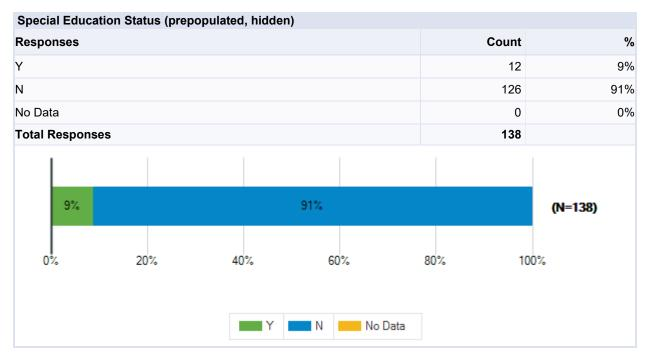


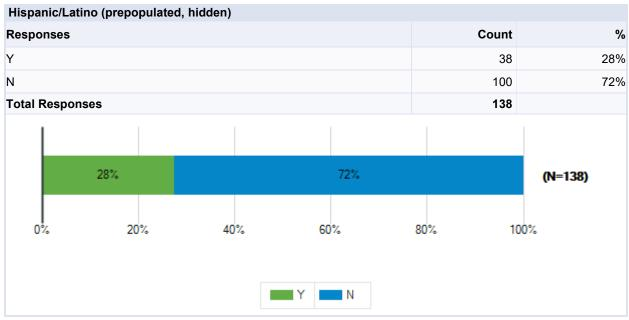


Language Spoken at Home(prepopulated, hidden)	Count	%
Responses		
AFRIKAANS	0	0%
AKAN	0	0%
ALBANIAN, TOSK	0	0%
AMHARIC	0	0%
ARABIC	5	4%
BALINESE	0	0%
BENGALI	0	0%
BOSNIAN	0	0%
BURMESE	1	1%
CAMBODIAN	0	0%
CANTONESE	0	0%
CEBUANO	0	0%
CHAOCHOW/TEOCHIU	0	0%
CHINESE	0	0%
CROATIAN	0	0%
CROW	0	0%
CZECH	0	0%
EFIK	0	0%
ENGLISH	110	80%
ESKIMO	0	0%
ESTONIAN	0	0%
ETHIOPIC	0	0%
EWE	0	0%
FARSI	0	0%
FINNISH	0	0%
FRENCH	0	0%
FUKIEN/HOKKIEN	0	0%
GERMAN	0	0%
GUJARATI	1	1%
HAINANESE	0	0%
HAITIAN-CREOLE	0	0%
HAKKA	0	0%
HAUSA	0	0%
HEBREW	0	0%
HINDI	0	0%
HUNGARIAN	0	0%
IBO/IGBO	3	2%
ILONGGO	0	0%

22 25 diffiate but vey for betweenes		
INDONESIAN	0	0%
ITALIAN	0	0%
JAPANESE	0	0%
KACHE	0	0%
KONKANI	0	0%
KOREAN	0	0%
KRIO	0	0%
KURDISH	0	0%
LAOTIAN	0	0%
LINGALA	0	0%
LITHUANIAN	0	0%
LUGANDA	0	0%
MALAY	0	0%
MALAYALAM	0	0%
MANDARIN	1	1%
MANDE	0	0%
MARATHI	1	1%
NATIVE AMERICAN LANGUAGES	0	0%
NEPALI	0	0%
NORWEGIAN	0	0%
No Data	0	0%
ORIYA	0	0%
OTHER LANGUAGES	0	0%
PANJABI	0	0%
PASHTO	0	0%
PILIPINO	1	1%
POLISH	0	0%
PORTUGUESE	0	0%
RUSSIAN	0	0%
SAMOAN	0	0%
SERBIAN	0	0%
SHANGHAI	0	0%
SHONA	0	0%
SIKKIMESE	0	0%
SINDHI	0	0%
SINHALESE	0	0%
SOMALI	0	0%
SOTHO	0	0%
SPANISH	10	7%
SWAHILI	0	0%
SWEDISH	0	0%

TAIWANESE/FORMOSAN/MIN NAN	0	0%
TAMIL	0	0%
TELUGU	0	0%
THAI	0	0%
TIBETAN	0	0%
TIGRINYA	0	0%
TIWA	0	0%
TURKISH	0	0%
UKRAINIAN	0	0%
URDU	1	1%
VIETNAMESE	4	3%
YORUBA	0	0%
Total Responses	138	





Race/Ethnicity (prepopulated, hidden)		
Responses	Count	%
Vhite	83	60%
Asian	21	15%
American Indian or Alaskan Native	3	2%
Black or African American	29	21%
Native Hawaiian or Other Pacific Islander	2	1%
Total Responses	138	
Asian - 15% American Indian or Alaskan Native - 2% Black or African American - 21% Native Hawaiian or Other Pacific Islander - 1%	60%	(N = 138)

